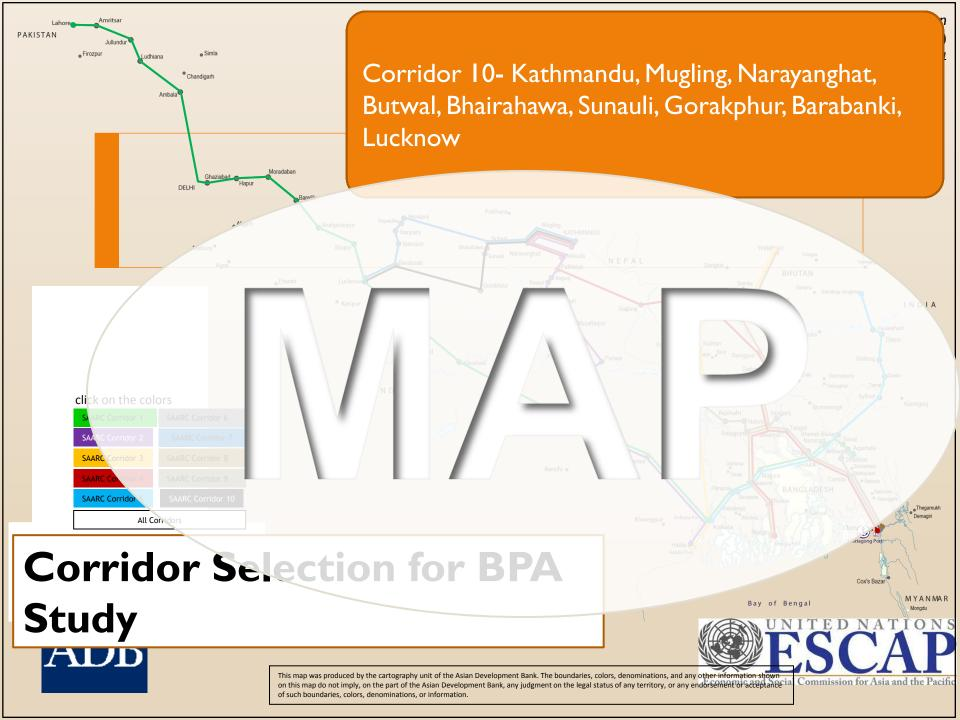
ADB/ESCAP (2013), SASEC BPA Report 2013: Towards Simplifying Trade Processes and Procedures in SASEC

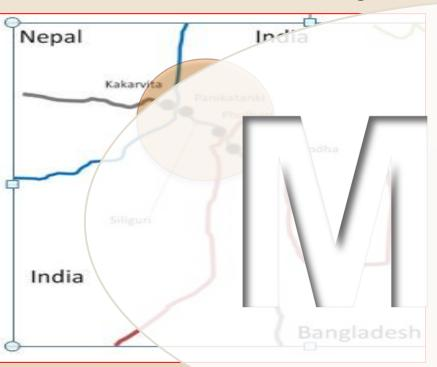






Corridor 1 (Nepal corridor)

Kakarvitta (Nepal) – Panitanki (India) – Fulbari (India) – Banglabandha (Bangladesh)





- 1. Nepal's import of lead acid accumulator
- 2. Nepal's export of lentil

- 3. Transit distance: 54 km [Kathınandu to Dhaka 1152 km]
- 4. Nepal's 1% total trade (US\$ term) passes through this corridor

Corridor 2 (Bhutan corridor)

Phuentsholing (Bhuatn) -Jaigaon (India) -Hasimara (India) -Changrabandha (India) - Burimari (India)



1. Bhutan's import of fruit juices

2. Bhutan's export of oranges

3. Distance: 115 km

Corridor 3 (Nepal corridor)

<u>Kathman</u>du (Nepal) – Birgunj (Nepal) – Raxaul (India) – Kolkata (India)

- 1. Nepal's import of Crude soya bean oil
- 2. Nepal's export of carpet
- 3. Distance: 704 km (Kolkata port), 832 km

(Haldia port)

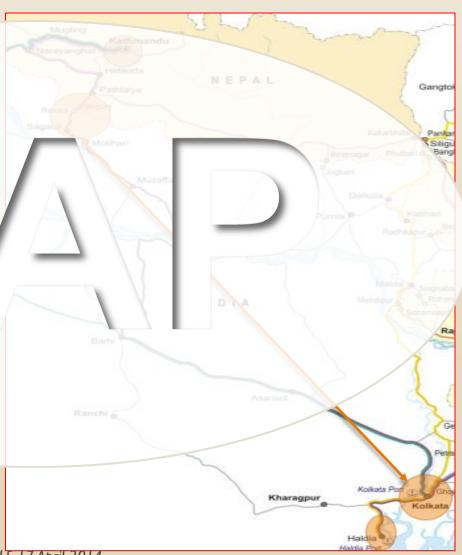
4. Share of Birgunj cu

44%

Handling of carg

	Conta	ainerii argo	u	go	
	No of Train	Total TEUs	Train	тосат МТ	
2008/09	l 78	14702	7	18242	
2009/10	207	17616	81	194313	
2010/11	222	19440	126	326826	
Growth (%)	12.36	16.11	864.29	845.81	

Source: Rajkarnikar (2013)



Study Corridors and Products

Corridor	Countries Linked	Distance, Total	Distance, Transit	Products Traded
Corridor I (Nepal corridor) Kakarvitta-Panitanki-Fulbari- Banglabandha	Nepal – India - Bangladesh	1152 km#	54 km	LentilLAA*
Corridor 2 (Bhutan corridor) Phuentsholing-Jaigaon-Hasimara- Changrabandha-Burimari	Bhutan – India - Bangladesh	630 km^	II5 km	OrangeFruitjuice
Corridor 3 (Nepal corridor) Kathmandu-Birgunj-Raxaul - Kolkata	Nepal - India	1287 km ^{\$}	1047 km	CarpetCSO**

^{*}Lead acid accumulator **Crude soya bean oil #Kathmandu to Dhaka. ^Thimpu to Dhaka \$Kathmandu to Kolkata

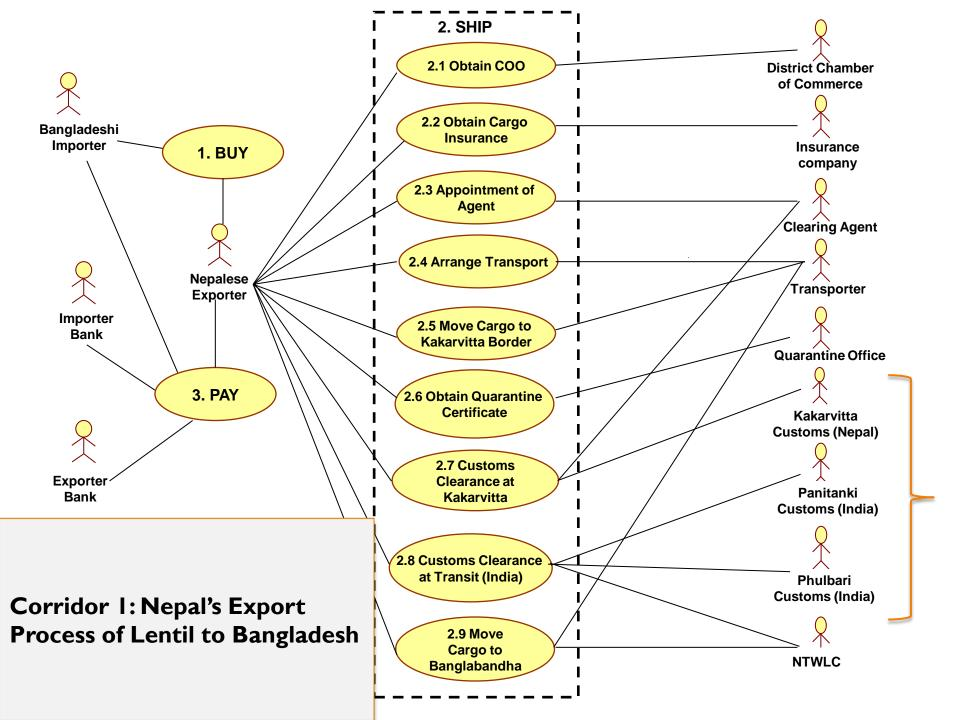
Main Issues to be Assessed

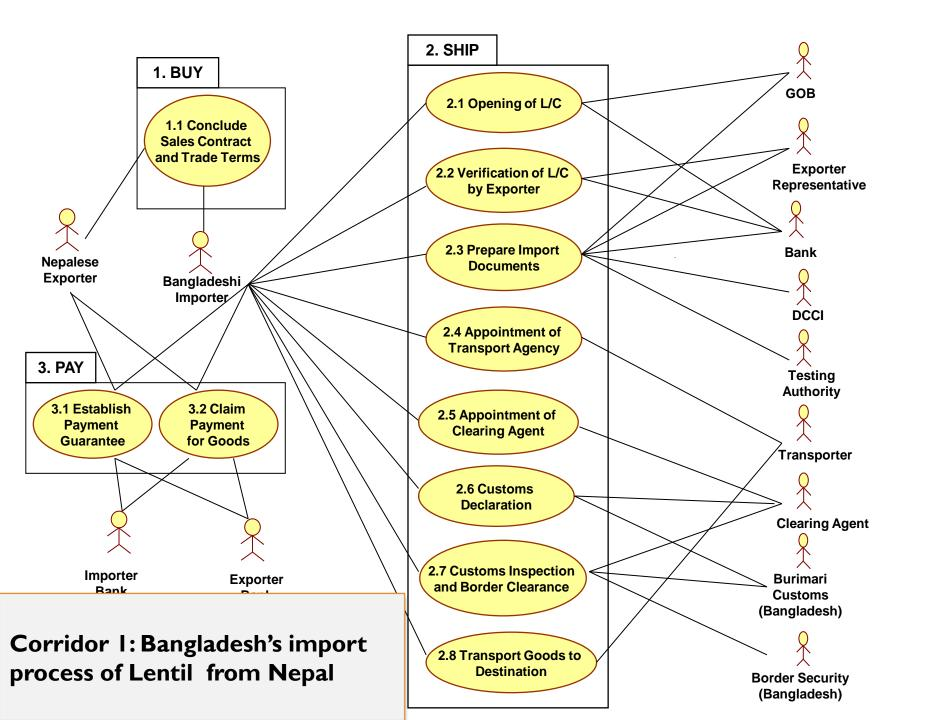
- Trade transaction process
- 2. Number of documents and copies
- 3. Cost
- 4. Time
- 5. Transit
- 6. Parties involved
- 7. Other issues

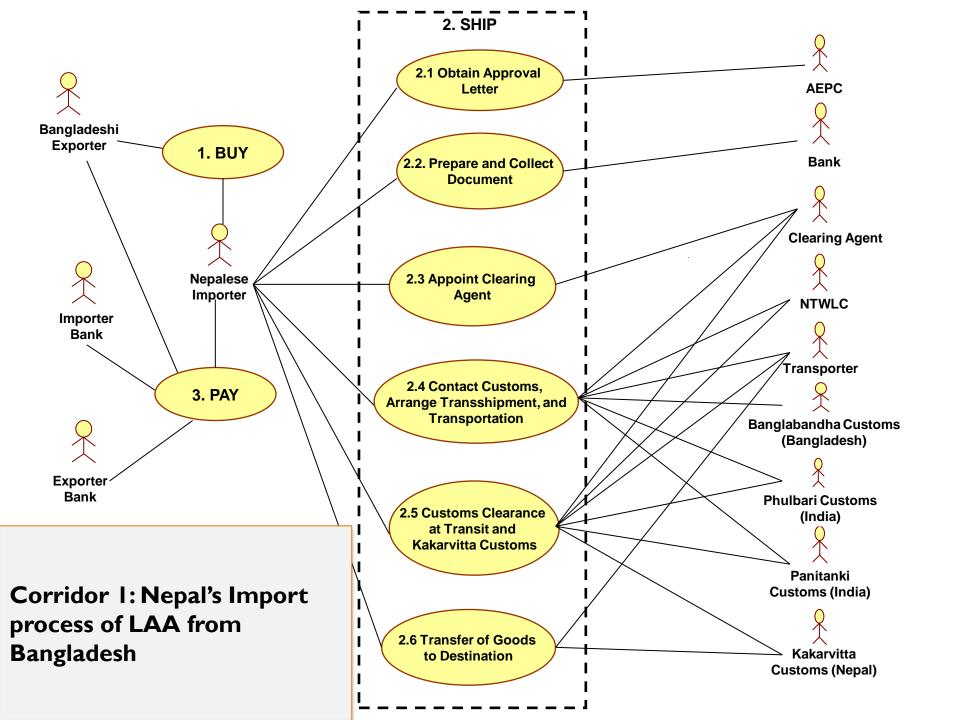
I.Trade Transaction Process(Example of Corridor I)

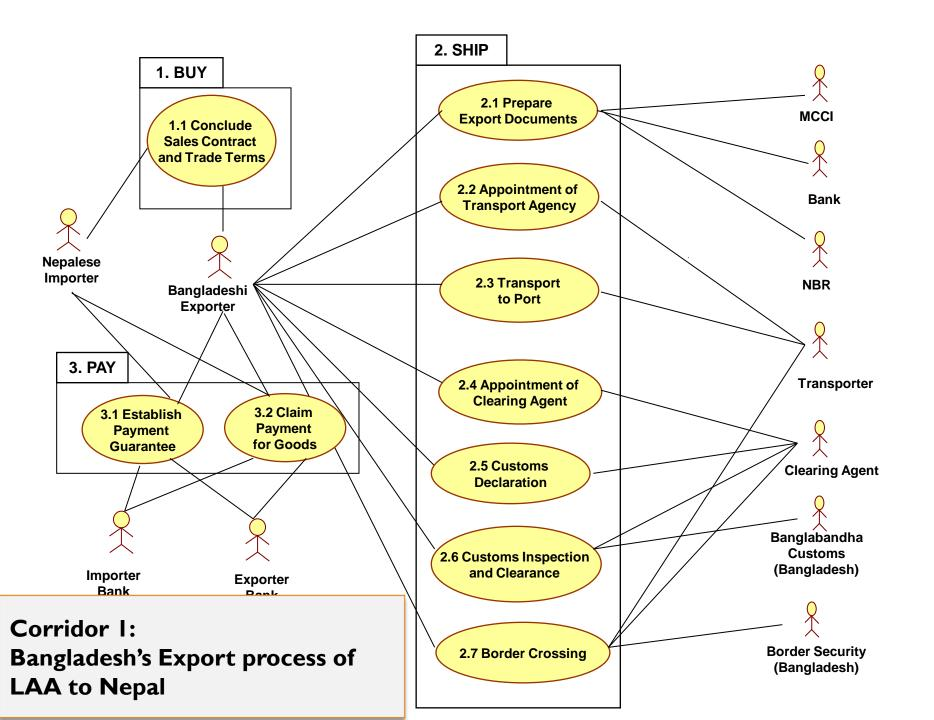












2. Number of Documents





Documents and Copies Required

Corridor	Exporter	Importer	Products	Documents & Co (No.)		pies	
				Exporter	Importer	Total	
Corridor I: Kakarvitta-	Nepal	Bangladesh	Lentil	18	18	36	
Panitanki-Fulbari-				(44)	(71)	(115)	
Banglabandha	Bangladesh	Nepal	LAA	15	15	30	
				(50)	(33)	(83)	
Corridor 2: Phuentsholing-	Bhutan	Bangladesh	Orange	14	18	32	
Jaigaon-Hasimara-				(26)	(69)	(95)	
Changrabandha-Burimari	Bangladesh	Bhutan	Fruit Juice	9	16	25	
				(30)	(44)	(74)	
Corridor 3: Kathmandu-	Nepal	Third	Carpet	19		19	
Birgunj-Raxaul-Kolkata		country*		(44)		(44)	
	Third country**	Nepal	CSO		22	22	
					(49)	(49)	

^{*}Excluding export processes **Excluding import processes

Numbers in parentheses are copies needed for export and import.

3. Costs





Direct Costs of Trade in LAA in Corridor I

Exporter: Bangladesh Importer: Nepal

Sr. No.	Procedures	Cost (US\$)#	Share (%)
I	Fixing terms of trade with importer via local agent	6.00	0.37
2	Cargo Insurance*		
3	Documents preparing for export	19.50	1.22
4	Custom Declaration	6.90	0.43
5	VAT*		
6	C&F charge	221.00	13.78
7	Customs inspection and clearance	200.00	12.47
8	Out pass from port	1.10	0.07
9	Unload to importers vehicle	8.75	0.55
10	Transport cost	202.00	12.59
		665.25	
	Sub-total (export process costs at Bangladesh)	(1,025)	41.47
11	Contact export agent	0.70	0.04
12	Fix trade term	0.80	0.05
13	Sign and exchange contract	7.40	0.46
14	Service charge for opening L/C	47.00	2.93
15	Obtain approval from AEPC	0.00	0.00
16	Labor charge for loading/unloading at Phulbari/ Banglabandha Custom	31.00	1.93
17	Freight from Phulbari to Kathmandu	573.20	35.74
18	Custom clearing cost for clearing Agent	6.10	0.38
19	Custom clearing cost for NTWLC	203.00	12.66
20	ICD entry fee	1.80	0.11
21	Custom service charge	6.90	0.43
22	Other cost (including informal costs)	60.90	3.80
	Sub-total (import process costs at Nepal)	938.80	
		(2,095)	58.53
	Total trade process cost	1604.05	100.00

Direct Costs of Trade, in Orange in Corridor 2

	Exporter: Bhutan, Importer: Banglatesh		JOI Z
Sr. No.	Procedure	Cost (US\$)	Share (%)
I	Buy	0.00	0.00
2	Obtain trade license	74.55	10.95
3	Membership in BCCI	136.36	20.04
4	Obtain Token No.	9.09	1.34
5	Membership in BEA, Phuentsholing (one-time)	62.51	9.18
6	Open L/C	0.00	0.00
7	Apply for Phyto-sanitary Certificate (PSC)	5.18	0.76
8	Apply for Certificate of Origin	0.27	0.04
9	Apply for labor permit	0.00	0.00
10	Obtain work permit	4.55	0.67
П	Complete Export Documentation	8.75	1.29
12	Obtain export declaration	1.82	0.27
13	Transport to Changrabandha	138.18	20.30
14	Transit to Burimari	0.00	0.00
15	Receive payment	3.18	0.47
	Sub-total (export process costs in Bhutan)	444.44	65.30
		(2,230)	
16	Representative of the importer visits Bhutan and fixes terms of trade with exporter	64.00	9.40
17	Preparing documents for opening Import L/C	8.00	1.18
18	L/C opening in bank	3.75	0.55
19	L/C copy sent to the exporter(via Courier)	5.00	0.73
20	Documents prepared for customs declaration (to be used by C&F agent)	2.50	0.37
21	C&F charge	27.40	4.03
22	Transport from port to trading place	113.00	16.60
23	Customs inspection and clearance	12.50	1.8 4
24	Collect Out pass from port	0.00	0.00
		236.15	34.70
	Sub-total (import process costs in Bangladesh)	(1,430)	

Direct costs of trade in carpet in Corridor

	Exporter: Nepal; Importer: Third Country								
Sr. No.	Procedure	Cost (US\$)	Share (%)						
I	Contact buyer agent	0.67	0.03						
2	Visit factory by importer agent (local transportation,	7.30	0.32						
	communication and other expenses e.g. refreshment)								
3	Prepare contract document	4.30	0.19						
4	Sign and exchange of document by courier	16.50	0.72						
5	Prepare and collect document	3.00	0.13						
6	Obtain COO from District Chamber of Commerce	130.00	5.69						
7	Obtain GSP Trade and Export Promotion Centre	91.50	4.00						
8	Custom service charge	8.30	0.36						
9	Insurance premium	540.00	23.63						
10	Freight from Kathmandu to Kolkata	1100.00	48.13						
H	Custom clearing agent cost at border	46.00	2.01						
12	Preparation of Bank document	0.80	0.04						
13	Bank service charges for receiving payment	270.00	11.81						
14	Other cost	67.00	2.93						
	Total (export process costs in Nepal)	2285.37	100.000						
		(1,975)							

4.Time





Export of Lentil by Nepal in Corridor 1

8

9

10

11

12

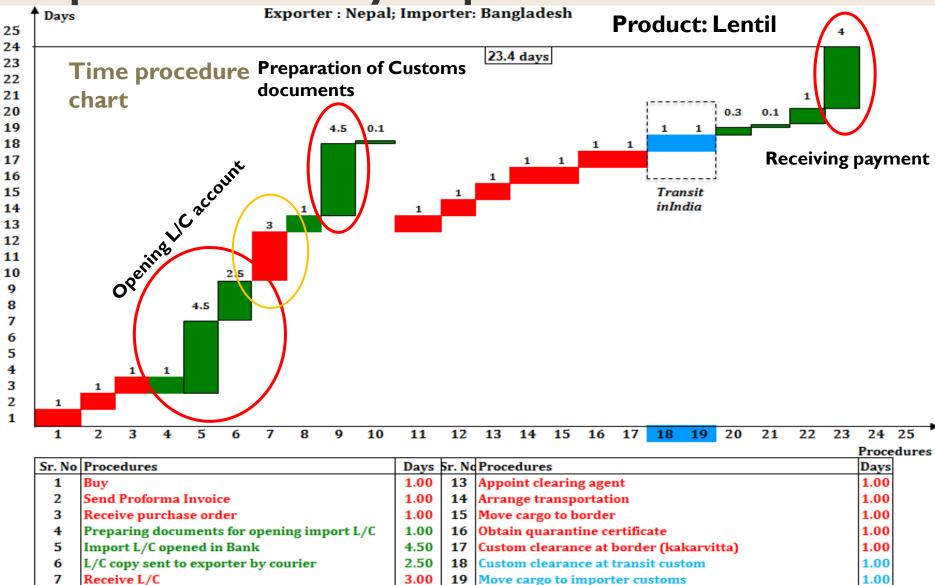
Approval of exporter on L/C

Deposit Chalan Fee by CFA

Obtain insurance policy

Obtain COO

Preparing documents for customs & sent to CFA



1.00

4.50

0.10

1.00 1.00 20

23 Pay

Customs inspection and clearance

22 Transport to importer 's warehouse

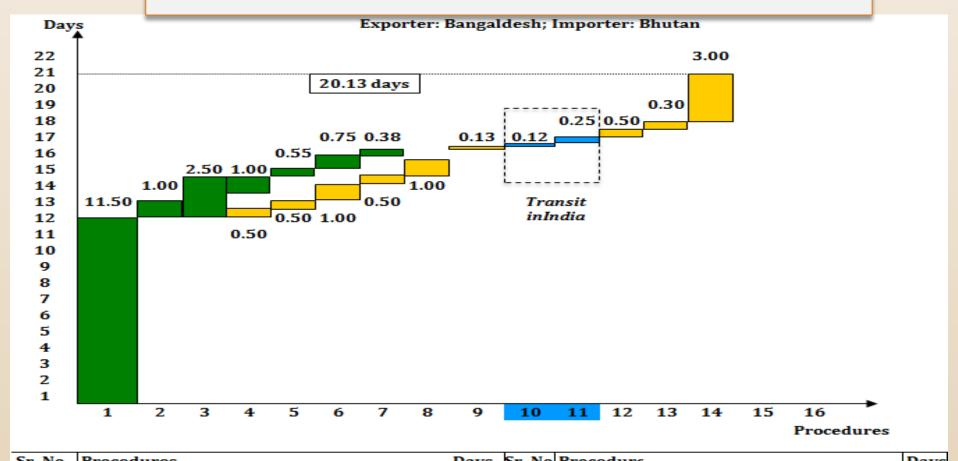
21 Out Pass handed over by CFA to importer's representative 0.10

0.31

1.00

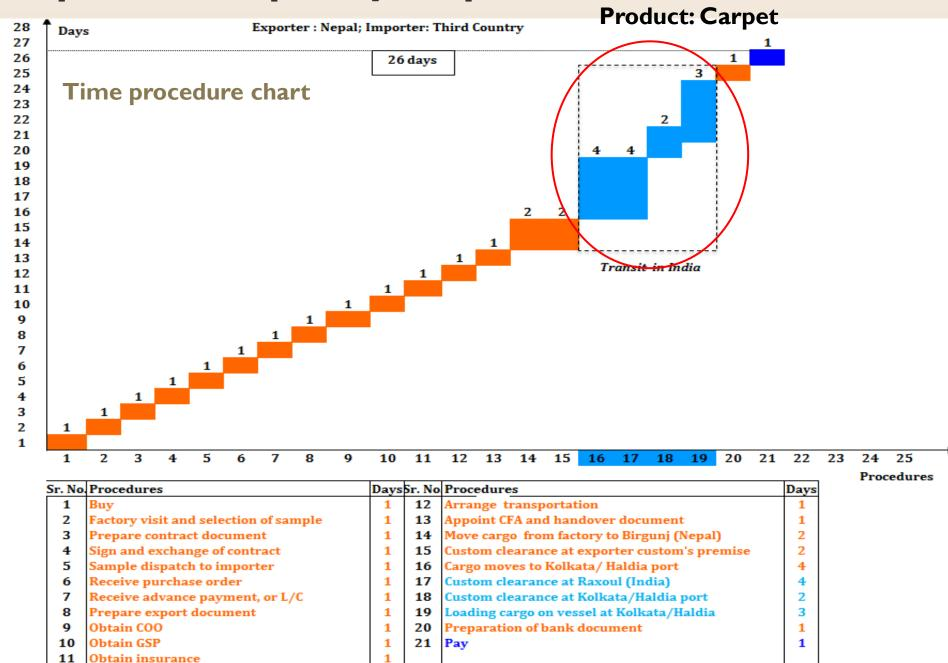
4.00

Import of Fruit Juice of Bhutan from Bangladesh Corridor 2



Sr. No.	Procedures	Days	or. No	Procedure	Days
1	Receiving order from the buyer	11.50	11	Register for Import House Permit	0.50
	includes trade terms and sales contract		12	Obtain Import License	1.00
2	Obtaining Certificate of Origin	1.00	13	Issue LoG	0.50
3	L/C Opening	2.50	14	Arrange Transport	1.00
4	Contracting Inland Transport Agency	1.00	15	Clear Goods at Burimari	0.13
5	Transport to port of departure	0.55	16	Clear Goods at Changrabanda	0.12
6	Obtaining customs declaration	0.75	17	Transport to Jaigaon / Phuentsholing	0.25
7	Customs inspection and clearance	0.38	18	Complete Import Documentation	0.50
8	Export time at border check points	0.08	19	Obtain Import Declaration	0.50
9	Buy	2.00	20	Pay	3.00
10	Obtain Trade License	0.50			

Export of carpet by Nepal in Corridor 3

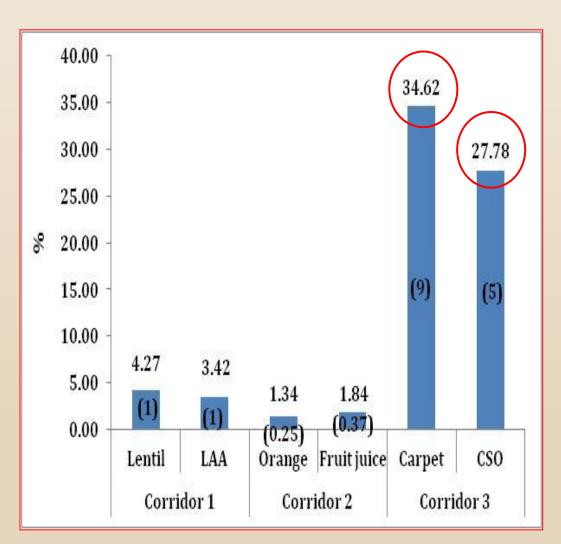


5. Transit





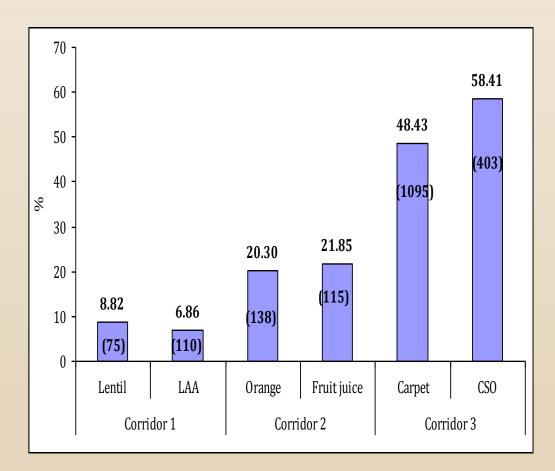
Time spent in transit (India)



- Corridor 3 takes longer time to cross transit route (in India)
- Nepal spends over I/4th of export or import time in transit in Corridor 3
 - 9 days for export of carpet (35% of total export time)
 - 5 days for import of CSO (28% of total import time)

Caveat: Length varies across corridors

Cost of transit



Note: Data in parentheses are actual cost in US\$ spent on transit in India

- Corridor 3witnesses highercost for transit ofgoods
 - 48 percent in export of carpet;
 - 58 percent in import of CSO

6. Parties involved





Parties engaged in export and import

processes

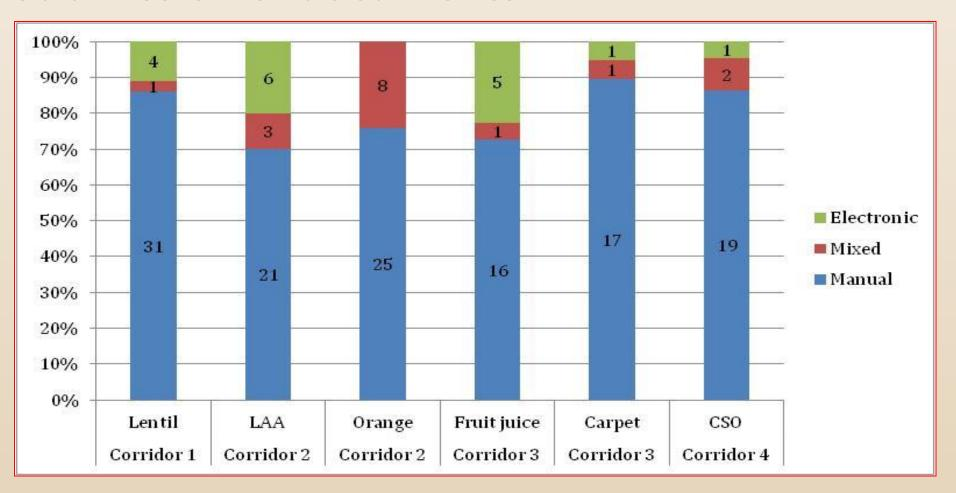
Corridor	Exporter	Importer	Products	Parties (No.)						
					Exporter		Importer			Total
				Public	Private	Total	Public	Private	Total	
Corridor 1: Kakarvitta-	Nepal	Bangladesh	Lentil	7	7	14	4	5	9	23
Panitanki-Fulbari-	Bangladesh	Nepal	LAA	3	4	7	7	5	12	19
Banglabandha										
Corridor 2:	Bhutan	Bangladesh	Orange	10	4	14	3	4	7	21
Phuentsholing-Jaigaon-	Bangladesh	Bhutan	Fruit	3	4	7	11	2	13	20
Hasimara-			Juice							
Changrabandha-										
Burimari										
Corridor 3: Kathmandu-	Nepal	Third	Carpet	8	7	15				15
Birgunj-Raxaul-Kolkata		country*								
	Third	Nepal	CSO							13
*Excluding export proc	es sœ untry**	**Exclu	ding import	process	es		7	6	13	

6. Other Findings

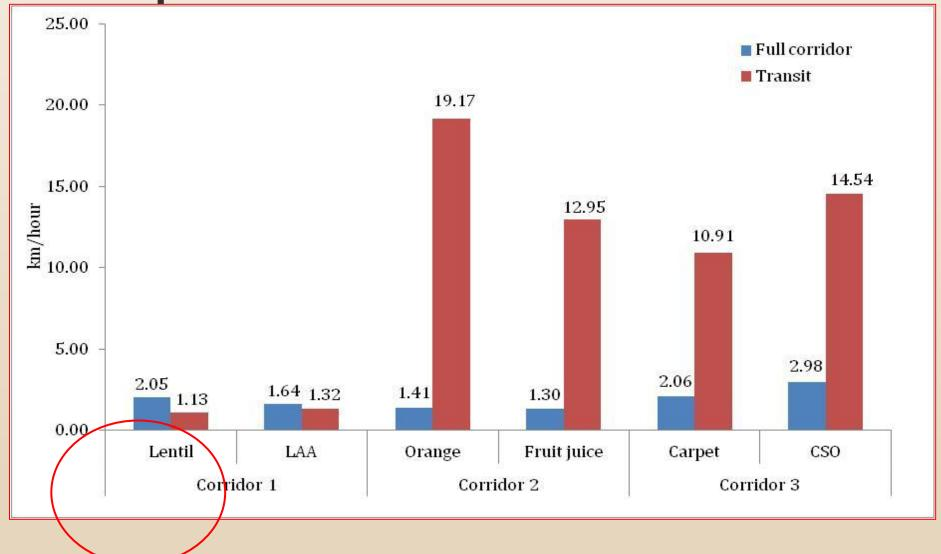




Submission of documents



Travel speed at SASEC corridors



Suggestions for TTFMM

Next Presentation-----

❖ Thank You